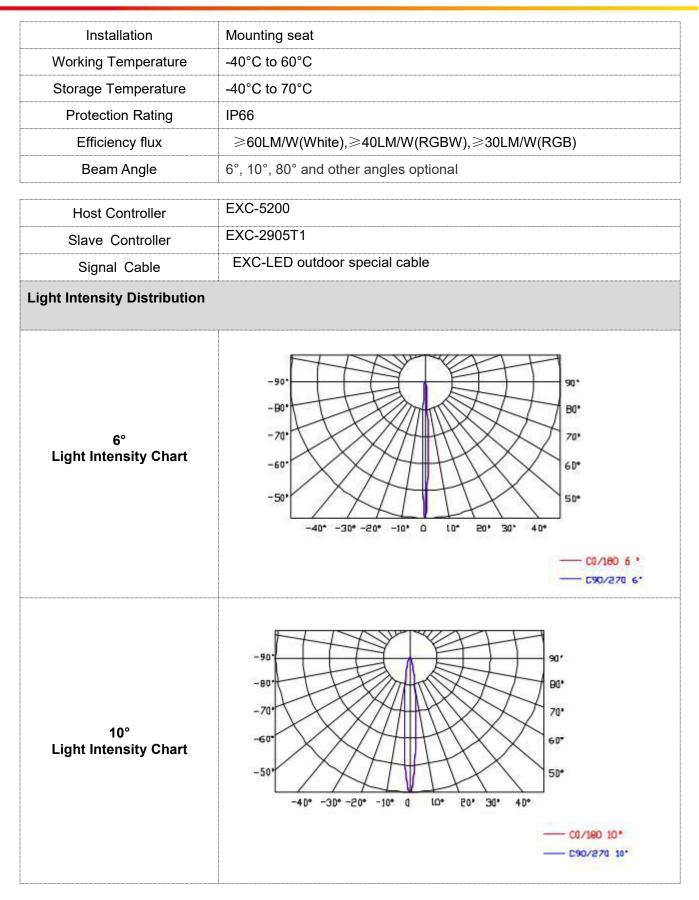


EXC-B80ABL LED Flood Light	
	Description
	<b>EXC-B80ABL</b> series consists of full-color large-power spotlights with high-strength aluminum-alloy housing specially designed by EXC for outdoor landscape lighting. Each light is a separate lighting pixel, and each pixel can realize 8/16bit grades gray scale changing. It could be used for illumination in specific areas or landscape wash lighting, applicable on building facades, bridges, stages, etc. <b>Features</b>
Application Environment: Indoor	<ul> <li>The newest generation technology: DMX512 parallel bus design</li> </ul>
Outdoor	<ul> <li>High strength aluminum and low thermal resistance path cooling design</li> </ul>
	High reliability modularization design
	<ul> <li>Outdoor lighting protection and electrostatic discharge (ESD) protection design</li> </ul>
	Load safety design
	Projection distance: 3m

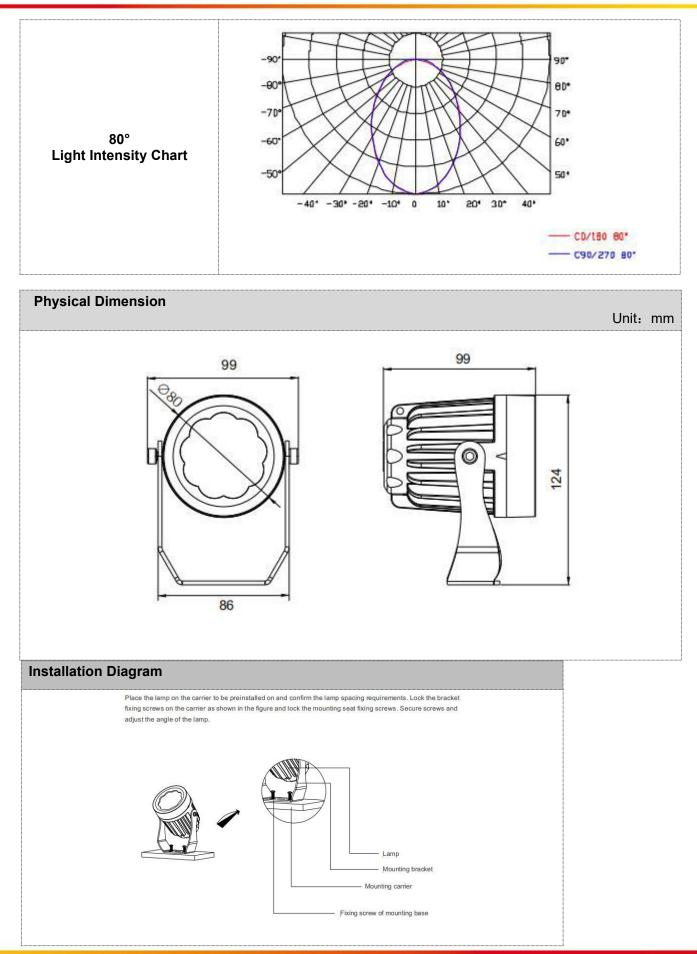
Basic Specifications	
Color Range	W, RGB
Working Voltage	DC 24V
Max. Power Consumption	9W
Light Source	3PCS High Power LEDs
LED chip Brand	Optional(Cree, OSRAM, Lumileds, Epistar, etc)
CRI	80
Control	DMX512, ON/OFF
Source Life	50,000 h
Housing	High Strength Aluminum
Cover	Tempered glass
Weight	0.54Kg
Dimensions	99mm x 99mm x 124mm (L x W x H, exclude Mounting Bracket)











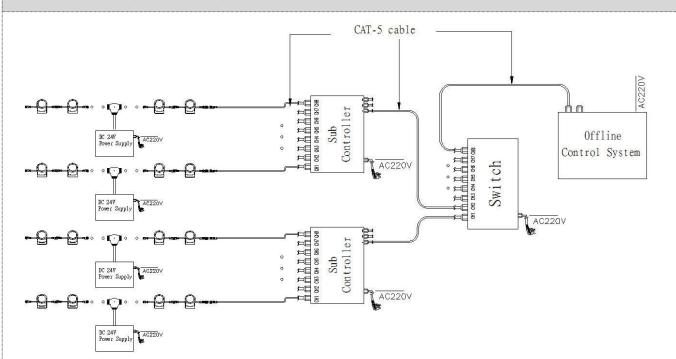
深圳爱克莱特科技股份有限公司 Shenzhen EXC-LED Technology Co., Ltd



## System connection diagram:

- 1. Host controller should connect with slave controller. Working voltage for controllers are AC220V.
- On-line main controller should connect with slave controller, on-line main controller and sub controller working voltage are AC220V.
- 3、each sub-controller with 8 ports, with each port 512 pixels, supporting data converter, supports 100 meters ultra-long haul transmission.
- 4. The CAT-5 e. cable distance should be within 100 meters between host controller and slave controller, between slave controllers and switch, etc.

## **Offline Controlling System Diagram**



## **Online Controlling System Diagram**

