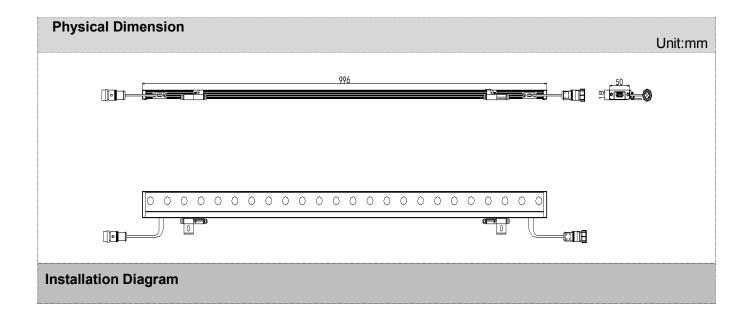


EXC-W50FBL Multi-pixel LED Wall Washer		
	Description	
Application Environment: Indoor Outdoor	EXC-W50FBL full color series consists of strip-shaped small-power wall washer lights with high-strength aluminum alloy housing specially designed by EXC for outdoor landscape lighting. It could be used for illumination in specific areas or landscape wash lighting, applicable on building facades, bridges, stages, etc. There are many options for lamp length specifications available.	
	Features	
	 Professional comb convection heat dissipation design 	
	• Unique waterproof and breathable design	
	 Low thermal resistance path heat dissipation design 	
	 Outdoor lightning protection and electrostatic discharge (ESD) protection design 	
	 Projection distance: 1-3m 	

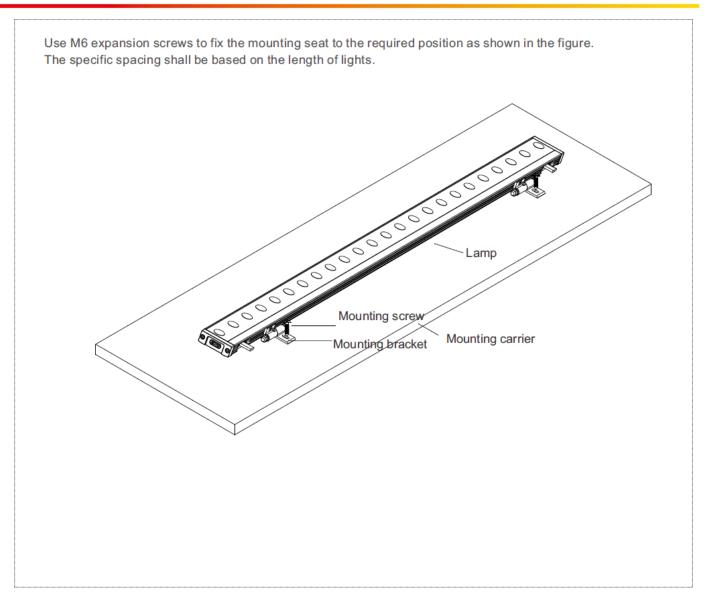
Basic Specifications		
Color Range	W(2700K-6500K)	
Light Source	36pcs LEDs	
Working Voltage	DC 24V	
Max. Power Consumption	36W	
Control	DMX512	
Segment	1	
Grey Scale	8/16BIT	
Source Life	50,000 h	
RDM	Optional	
LED chip Brand	Optional(Cree, OSRAM, Lumileds, Epistar, etc)	
Housing	High Strength Aluminum	
Cover	Tempered Glass	
Weight	1.357KG	
Working Temperature	-40°C to 60°C	
Storage Temperature	-40°C to 70°C	



Protection Rating	IP66	
Efficiency flux	≥70LM/W(White),≥45LM/W(RGBW),≥30LM/W(RGB)	
Beam Angle	20°、25*45°、30°、45°、60°	
Host Controller	EXC-5200	
Slave Controller	EXC-2905T1	
Signal Cable	EXC-LED outdoor special cable	
Light Intensity Distribution		
Light Intensity Chart	$- \frac{1}{1000} \frac{1}{10000} \frac{1}{10000} \frac{1}{100000} \frac{1}{10000000000000000000000000000000000$	







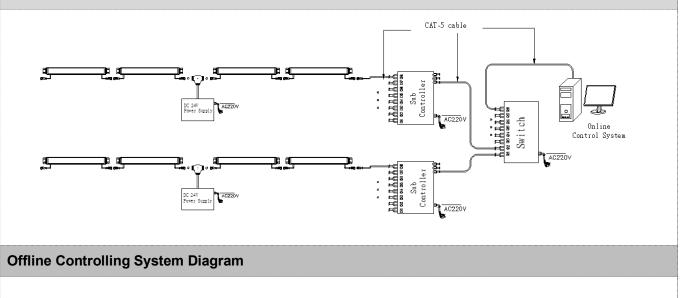


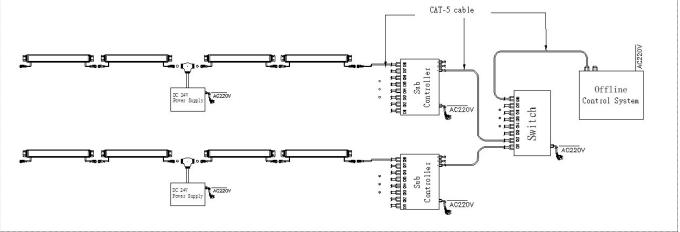
System connection diagram:

1, Host controller should connect with slave controller. Working voltage for controllers are AC220V.

- 2,On-line main controller should connect with slave controller, on-line main controller and sub controller working voltage are AC220V.
- 3,Each sub-controller with 8 ports, with each port 512 pixels, supporting data converter, supports 100 meters ultra-long haul transmission.
- 4, The CAT-5 e. cable distance should be within 100 meters between host controller and slave controller, between slave controllers and switch, etc.

Online Controlling System Diagram







Accessories :		
1: Female and Male Connector(Connect to f Female Connector	Male Connector	
∎.el.≡ 150mm	∎o 150mm	
2: Y Shape Connector(For power Distribution)		
Male Connector	350mm	
250mm	- 250mm Female Connector	
3: Interconnection Cable(1.3M,3M,5M is standard length)		
Female Connector	Male Connector	
4: End Cap		
Male Connector	Male Connector	