EXC-W52HBL Multi-pixel LED Wall Washer



Application Environment: Indoor Outdoor

Description

EXC-W52HBL full color series are high power outdoor landscape LED wall washer with high strength aluminum alloy housing by EXC-LED. EXC-W64B can be used for accent lighting or flood lighting, such as building facade, bridge, stage, etc. Customized lighting fixture length available.

Features

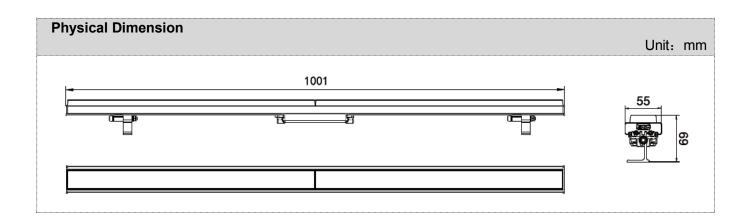
- Professional comb convection heat dissipation design
- Unique waterproof and breathable design
- Low thermal resistance path hear dissipation design
- Outdoor lightning protection and electrostatic discharge (ESD) protection design
- Projection distance: 1-8m

Basic Specifications	
Color Range	W(2700K-6500K)
Light Source	24 LEDs
Working Voltage	AC 220V
Max. Power Consumption	36W
Control	DMX512
Segment	1
Grey Scale	8bit, 16bit
Source Life	50,000 h
RDM	Optional
LED chip Brand	Optional(Cree, OSRAM, Lumileds, Epistar, etc)
Housing	High Strength Aluminum
Cover	PC
Weight	1.86KG
Working Temperature	-40°C to 60°C
Storage Temperature	-40°C to 70°C
Protection Rating	IP66

— C0/180 17°
— C90/270 17°



Efficiency flux	≥120LM/W		
Beam Angle	17°		
Host Controller	EXC-5200		
Slave Controller	EXC-2905T1		
Signal Cable	EXC-LED outdoor special cable		
Light Intensity Distribution			
Light Intensity Chart	-90 -75 -60 -45	90 75 60 45	
	-30/ -15/ 0 \15 \30	单位/cd	

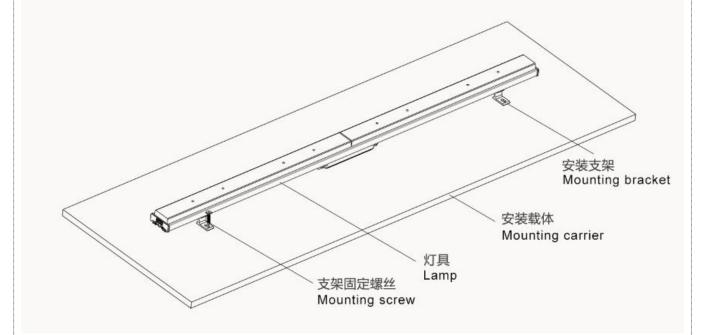




Installation Diagram

选用M6膨胀螺丝,按如图方式将安装座固定到需求位置,具体间距按灯具长度要求.

Use M6 expansion screws to fix the mounting bracket to the required position as shown in the figure. The specific spacing shall be based on the length of the lights.

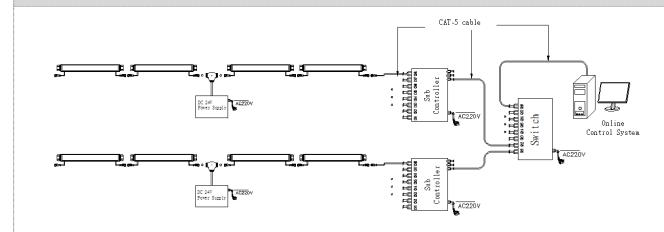




System connection diagram:

- 1, Host controller should connect with slave controller. Working voltage for controllers are AC220V.
- 2,On-line main controller should connect with slave controller, on-line main controller and sub controller working voltage are AC220V.
- 3,Each sub-controller with 8 ports, with each port 512 pixels, supporting data converter, supports 100 meters ultra-long haul transmission.
- 4,The CAT-5 e. cable distance should be within 100 meters between host controller and slave controller, between slave controllers and switch, etc.

Online Controlling System Diagram



Offline Controlling System Diagram

