|

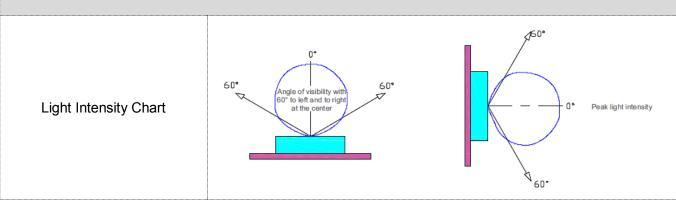
EXC-P33GP2 LED Pixel Light	
	Description
	EXC-P33GP2 full color series are a full-color LED series string LED pixel, which are designed for outdoor landscape lighting by EXC-LED. Each EXC-P33GP2 pixel is a separate 8bit/16bit grades gray scale changing. They can be used for indoor and outdoor applications, Customized pixel pitch, and easy installation.
	Features
Application Equipoport	 The newest generation technology: DMX512 parallel bus design
Application Environment: Indoor Outdoor	• Clip on-off style connection and anti- pull connection without connector design
	 High thermal conductivity transformer and full-sealed filling waterproof method by German imported glue
	 Outdoor lighting protection and electrostatic discharge (ESD) protection design
	• Flexible design ensures mounting way

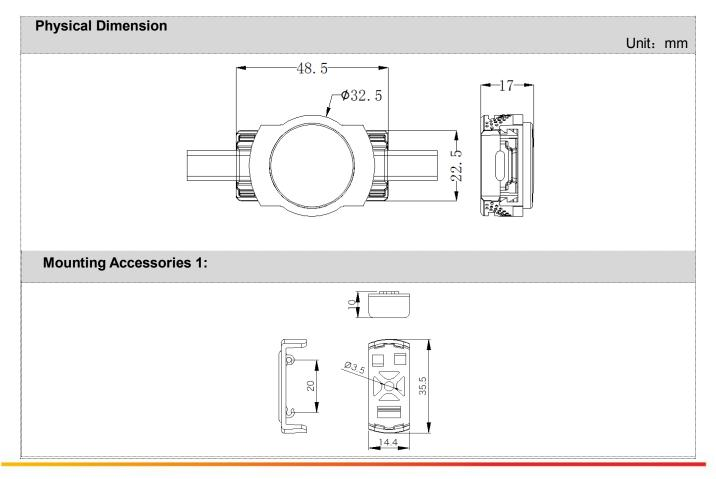
Basic Specifications	
Color	W(2700K-6500K), RGB, RGB+W, etc
Working Voltage	DC12V15V
Max. Power Consumption	0.9W/1W
Light Source	3 pcs SMD LEDs
CRI	80
Control	DMX512, ON/OFF
Grey Scale	8bit, 16bit
Source Life	50,000h
RDM	Optional
LED chip Brand	Optional(Cree, OSRAM, Lumileds, Epistar, etc)
Cover	PC(Transparent, Opal, Crystal)
Housing	PC+ABS
Weight	24g



Dimensions	48.5mm x 22.5mm x 17mm (L x W x H, exclude Mounting Bracket)
Installation	Installation with front-loading buckle+steel wire+profile
Working Temperature	-40°C to 60°C
Storage Temperature	-40°C to 70°C
Protection Rating	IP66
Luminous Flux	25LM/W(RGB), 50LM/W(White), 30LM/W(RGBW)
Central Light Intensity	≥7.5cd(RGB)
Beam Angle	≥95°

Light Intensity Distribution

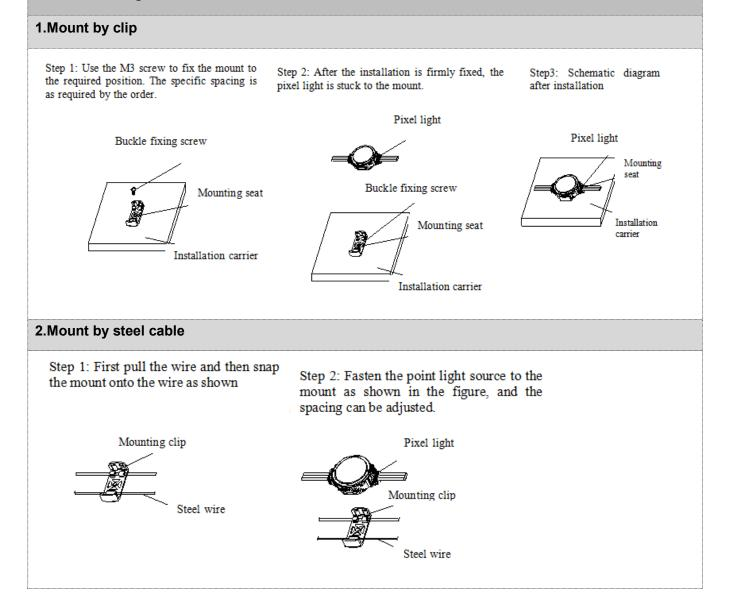




深圳爱克莱特科技股份有限公司 Shenzhen EXC-LED Technology Co., Ltd



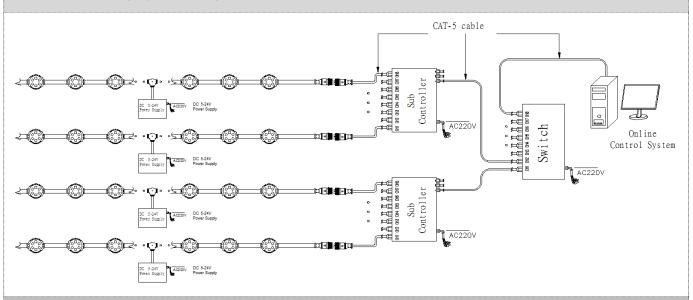
Installation Diagram



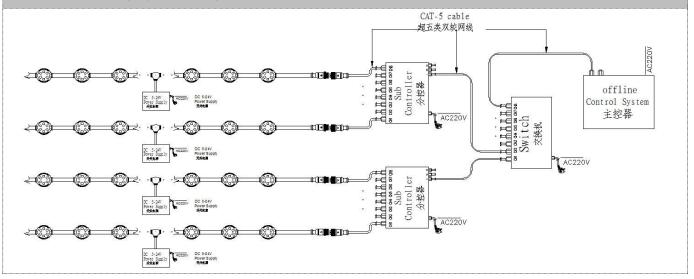
System connection diagram: 1. Host controller should connect with slave controller. Working voltage for controllers are AC220V. 2. On-line main controller should connect with slave controller, on-line main controller and sub controller working voltage are AC220V. 3. each sub-controller with 8 ports, with each port 512 pixels, supporting data converter, supports 100 meters ultra-long haul transmission. 4. The CAT-5 e. cable distance should be within 100 meters between host controller and slave controller, between slave controllers and switch, etc.



Online Controlling System Diagram



Offline Controlling System Diagram





Accessories :		
1: Female and Male Connector(Connect to first dot light for signal transmission)		
Female Connector Male Connector		
150mm _ 150mm _ 150mm _		
2: Y Shape Connector(For power Distribution) 350mm		
Male Connector		
250mm Female Connector		
3: Interconnection Cable(1.3M,3M,5M is standard length)		
Female Connector Male Connector		
4: End Cap		
Male Connector Male Connector		