# EXC-W42GBL Multi-pixel LED Wall Washer



Application Environment: Indoor Outdoor

#### Description

**EXC-W42GBL full color series** consists of strip-shaped small-power wall washer lights with high-strength aluminum alloy housing specially designed by EXC for outdoor landscape lighting. It could be used for illumination in specific areas or landscape wash lighting, applicable on building facades, bridges, stages, etc. There are many options for lamp length specifications available.

#### **Features**

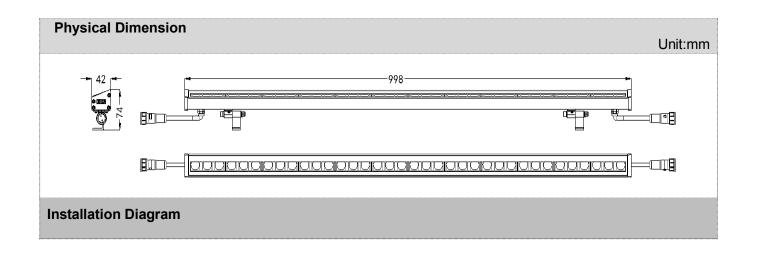
- Professional comb convection heat dissipation design
- Unique waterproof and breathable design
- Low thermal resistance path heat dissipation design
- Outdoor lightning protection and electrostatic discharge (ESD) protection design
- Projection distance: 1-3m

Basic Specifications			
Color Range	W(2700K-6500K),RGB, RGBW		
Light Source	36pcs LEDs		
Working Voltage	DC 24V		
Max. Power Consumption	36W		
Control	DMX512		
Segment	1/2/3		
Grey Scale	8/16BIT		
Source Life	50,000 h		
RDM	Optional		
LED chip Brand	Optional(Cree, OSRAM, Lumileds, Epistar, etc)		
Housing	High Strength Aluminum		
Cover	Tempered Glass		
Weight	1.61KG		
Working Temperature	-40°C to 60°C		
Storage Temperature	-40°C to 70°C		



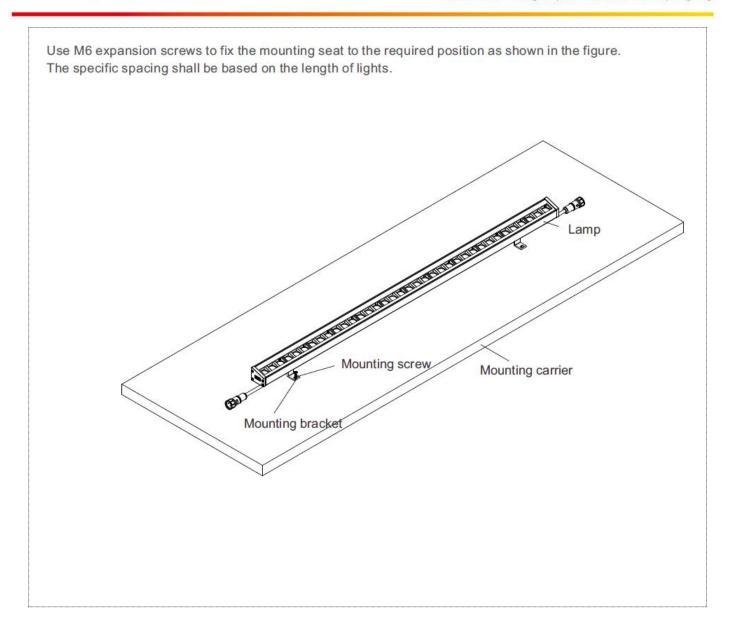
Protection Rating	IP66	
Efficiency flux	≥70LM/W(White),≥45LM/W(RGBW),≥30LM/W(RGB)	
Beam Angle	15° /20° /30° /45° / 60° /20*40° /15*25°	

Host Controller	EXC-5200			
Slave Controller	EXC-2905T1			
Signal Cable	EXC-LED outdoor special cable			
Light Intensity Distribution				
Light Intensity Chart	-90° -40° -30° -20° -10° 0 10° 20° 30° 40°60° -40° -30° -20° -10° 0 10° 20° 30° 40°60° -60° -60° -60° -60° -60° -60° -60°	90° -80° -70° -60° -50° -40° -30° -20° -30° 0 10° 20° 30° 40°  -00/180 45° -090/270 25°		







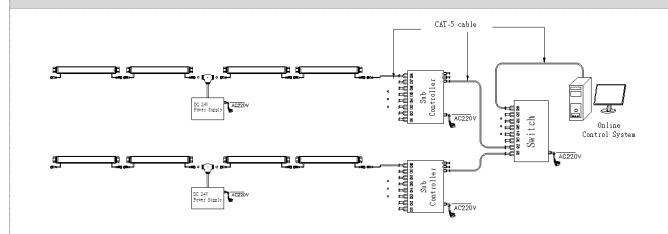




#### System connection diagram:

- 1, Host controller should connect with slave controller. Working voltage for controllers are AC220V.
- 2,On-line main controller should connect with slave controller, on-line main controller and sub controller working voltage are AC220V.
- 3,Each sub-controller with 8 ports, with each port 512 pixels, supporting data converter, supports 100 meters ultra-long haul transmission.
- 4,The CAT-5 e. cable distance should be within 100 meters between host controller and slave controller, between slave controllers and switch, etc.

### **Online Controlling System Diagram**



## Offline Controlling System Diagram

