EXC-W45CRL Multi-pixel LED Wall Washer



Application Environment: Indoor Outdoor

Description

EXC-W45CRL full color series are high power outdoor landscape LED wall washer with high strength aluminum alloy housing by EXC-LED. EXC-W45CRL can be used for accent lighting or flood lighting, such as building facade, bridge, stage, etc. Customized lighting fixture length available.

Features

- The newest generation technology: DMX512 parallel bus design
- Patented comb-like convection design ensure better heat dissipation
- Low thermal resistance path heat dissipation design
- Design of unique waterproof and ventilation
- Outdoor lighting protection and electrostatic discharge (ESD) protection design
- Projection distance: 1-5m

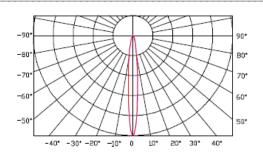
Basic Specifications	
Color Range	RGBW, RGB, W(2200K-6500K)
Light Source	18/24/36 pcs LEDs
Working Voltage	DC 24V
Max. Power Consumption	24W/36/48W(white), 54/60W(RGB), 48W(RGBW)
Control	DMX512, ON/OFF
Segment	1
Grey Scale	8bit, 16bit
Source Life	50,000 h
RDM	Optional
LED chip Brand	Optional(Cree, OSRAM, Lumileds, Epistar, etc)
Housing	High Strength Aluminum
Cover	Tempered glass
Weight	2.6KG
Working Temperature	-40°C to 60°C
Storage Temperature	-40°C to 70°C



Protection Rating	IP66
Efficiency flux	75LM/W(white), 35LM/W(RGB), 40LM/W(RGBW)
Beam Angle	3030/3535: (12° 、17° 、12*22° 、16*50°) CREE 5050: (20° 、30° 、45° 、60° 、20*40°) and other beam angle available

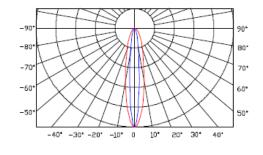
Host Controller	EXC-5200
Slave Controller	EXC-2905T1
Signal Cable	EXC-LED outdoor special cable

Light Intensity Distribution



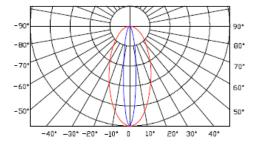
--- C0/180 12* --- C90/270 12*

Light Intensity Chart



___ C0\180 SS.

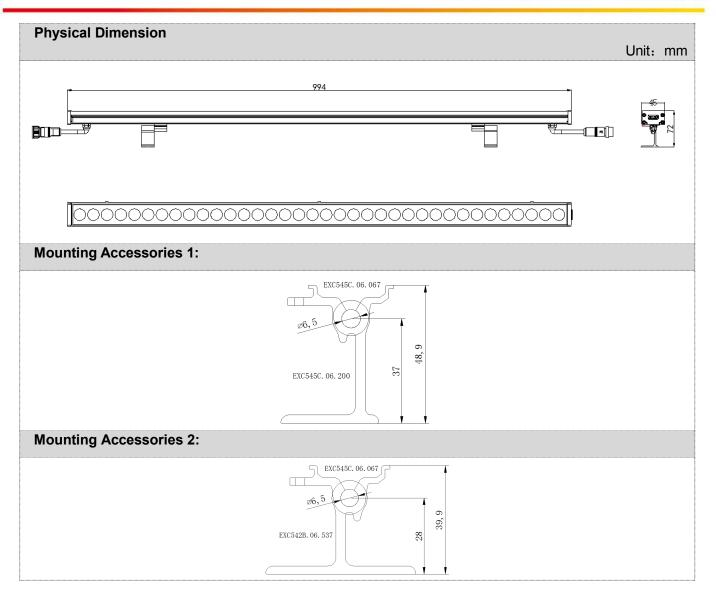
C90/270 12*

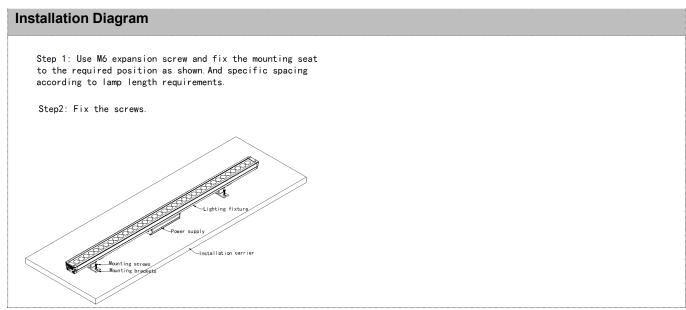


--- CO/180 50°

--- C90/270 16*





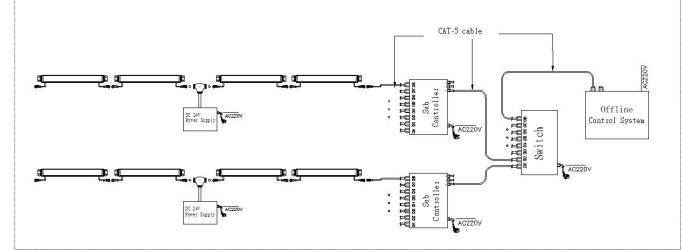


System connection diagram:

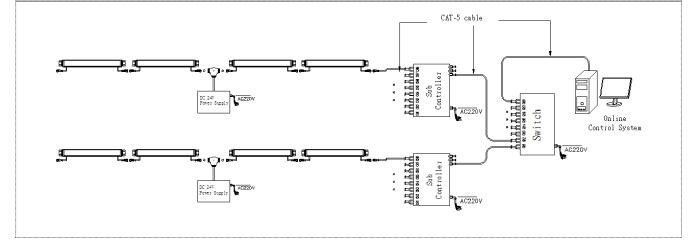


- 1. Host controller should connect with slave controller. Working voltage for controllers are AC220V.
- 2. On-line main controller should connect with slave controller, on-line main controller and sub controller working voltage are AC220V.
- 3. each sub-controller with 8 ports, with each port 512 pixels, supporting data converter, supports 100 meters ultra-long haul transmission.
- 4. The CAT-5 e. cable distance should be within 100 meters between host controller and slave controller, between slave controllers and switch, etc.

Offline Controlling System Diagram



Online Controlling System Diagram





Accessories: 1: Female and Male Connector(Connect to first dot light for signal transmission) Male Connector Female Connector ٥ 10mm 10mm 2: Y Shape Connector(For power Distribution) 350mm Male Connector 250mm 250mm Female Connector 3: Interconnection Cable(1.3M,3M,5M is standard length) Male Connector Female Connector 4: End Cap Male Connector Male Connector